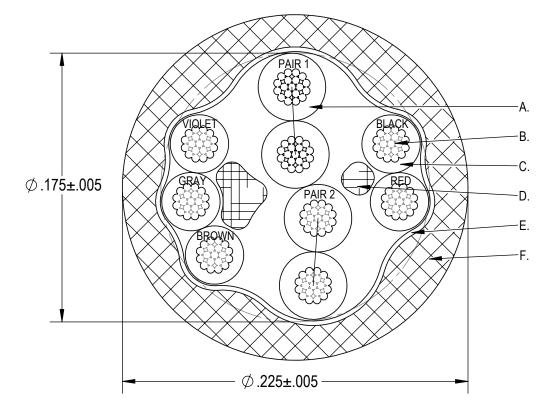


This document contains proprietary and confidential information of Northwire, Inc. (and its subsidiary) and shall not be used, disclosed or reproduced, in whole or in part, for any purpose without the prior written consent of Northwire, Inc. (and its subsidiary).

Disclaimer: The technical data that is made part of this document may be subject to the International Traffic in Arms Regulation (ITAR) and the Export Administration Regulations (EAR). Disclosure of technical data to Foreign Persons in the course of employment with U.S. contractors is considered an export and is subject to the ITAR and EAR export licensing requirements/regulations.

DESCRIPTION: 24/9 CABLE 80C 30V		UNITS: IN	SCALE: 16:1	ITEM	SPECIFICATIONS
CUSTOMER: IEWC	NWI P/N: FCAB249-015	DWG NO: 68514A-3		A.	SUB ASSEMBLY
CUSTOMER P/N: 32044999	DRAWN BY: DP LANGER	DATE: 7/11/201	17 REV: A] [

CORE DIMENSIONS FOR INTERNAL USE ONLY



5 MIL MIN. XLPE INSULATION O.D. .038 ± .001 D. POLY FILLER TISSUE PAPER SEPARATOR F. | 20 MIL PRESSURED HYTREL JACKET 80C 30V 15 MIL MIN. BLACK POLYESTER HYTREL JACKET NO AGENCY APPROVALS ROHS COMPLIANT MATERIALS TO EU DIRECTIVE

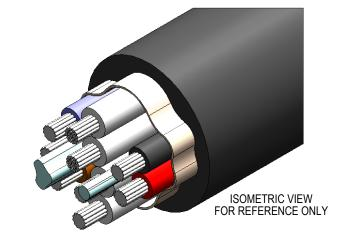
TWISTED PAIR

UNILAY

2011/65/EU

24 GAUGE 19x.005TC

6 MIL XLPE INSULATION 125C 30V



LEGEND SPECIFICATIONS 204056 2P24-5C24

WHITE INK PRINT





This document contains proprietary and confidential information of Northwire, Inc. (and its subsidiary) and shall not be used, disclosed or reproduced, in whole or in part, for any purpose without the prior written consent of Northwire, Inc. (and its subsidiary).

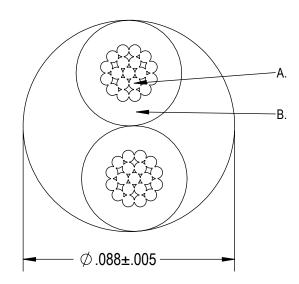
Disclaimer: The technical data that is made part of this document may be subject to the International Traffic in Arms Regulation (ITAR) and the Export Administration Regulations (EAR). Disclosure of technical data to Foreign Persons in the course of employment with U.S. contractors is considered an export and is subject to the ITAR and EAR export licensing requirements/regulations.

DESCRIPTION:		UNITS: IN	SCALE: 60:1	ITEM	SUB-ASSEMBLY SPECIF	ICATIONS
CUSTOMER: IEWC	NWI P/N: FCAB249-015	DWG NO: 68514A-3] A.	24 GAUGE 19x.005TC	UNILAY
CUSTOMER P/N: 32044999	DRAWN BY: DP LANGER	DATE: 7/11/201	I7 REV: A] [

9 MIL XLPE INSULATION 125C 30V 7 MIL MIN. XLPE INSULATION O.D. .044 ± .002

CONDUCTOR COLORS:

PAIR 1: ORANGE, YELLOW PAIR 2: GREEN, BLUE







This document contains proprietary and confidential information of Northwire, Inc. (and its subsidiary) and shall not be used, disclosed or reproduced, in whole or in part, for any purpose without the prior written consent of Northwire, Inc. (and its subsidiary).

Disclaimer: The technical data that is made part of this document may be subject to the International Traffic in Arms Regulation (ITAR) and the Export Administration Regulations (EAR). Disclosure of technical data to Foreign Persons in the course of employment with U.S. contractors is considered an export and is subject to the ITAR and EAR export licensing requirements/regulations.

		of tooling and to 1 or old in the course of only of the control of					
DESCRIPTION:				UNITS: IN	SCALE: 60:1	ELECTRICAL REQUIREMENTS	
CUSTOMER: IEWC			NWI P/N: FCAB249-015	DWG NO: 68514A-3			
	CUSTOMER P/N: 32044999		DRAWN BY: DP LANGER	DATE: 7/11/201	7 REV: A	IMPEDANCE ON PAIRS: 120 ± 10	

ANCE ON PAIRS: 120 ± 10% Ohms

END CUSTOMER PART NO: 204056



NORTHVIRE NO. A LEMO Group Company

MECHANICA	REQUIREMENTS
-----------	--------------

NONE SPECIFIED

INITIAL RELEASE	А	7/11/17	DPL
REVISION RECORD	REV.	REV DATE	APR
REVISIONS		_	

SHEET 3 OF