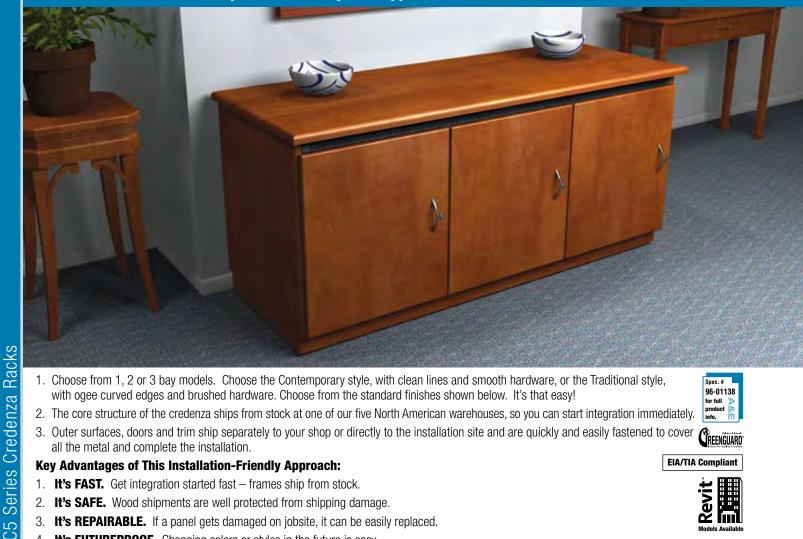


C5 Series Credenza Racks Implement a Totally New Approach



1. Choose from 1, 2 or 3 bay models. Choose the Contemporary style, with clean lines and smooth hardware, or the Traditional style, with ogee curved edges and brushed hardware. Choose from the standard finishes shown below. It's that easy!



- 2. The core structure of the credenza ships from stock at one of our five North American warehouses, so you can start integration immediately.
- 3. Outer surfaces, doors and trim ship separately to your shop or directly to the installation site and are quickly and easily fastened to cover all the metal and complete the installation.

GREENGUARD EIA/TIA Compliant

Key Advantages of This Installation-Friendly Approach:

- 1. **It's FAST.** Get integration started fast frames ship from stock.
- 2. **It's SAFE.** Wood shipments are well protected from shipping damage.
- 3. It's REPAIRABLE. If a panel gets damaged on jobsite, it can be easily replaced.
- 4. It's FUTUREPROOF. Changing colors or styles in the future is easy

Revit		
Models	Αv	ailable

Fra	me**	Finishing Kit, Traditional Style		Finishing Kit,	Contemporary Style
# of Bays	Model	With Smoked Plexi Door(s)	With Solid Door(s)	With Smoked Plexi Door(s)	With Solid Door(s)
1 Bay	C5F1	C5K1-TPD-xx *	C5K1-TSD-xx *	C5K1-CPD-xx *	C5K1-CSD-xx *
2 Bay	C5F2	C5K2-TPD-xx *	C5K2-TSD-xx *	C5K2-CPD-xx *	C5K2-CSD-xx *
3 Bay	C5F3	C5K3-TPD-xx *	C5K3-TSD-xx *	C5K3-CPD-xx *	C5K3-CSD-xx *

Note: A complete system includes the frame & the finishing kit - when ordering a finishing kit the frame must also be ordered. **Frame does not come with finishing kit.

	C5 Finishing Kit, with Large Format Monitor Mount (for 32" - 50" monitors)						
Fra	me	Finishing Kit, Tradi	g Kit, Traditional Style Finishing Kit, Contemporary Style				
# of Bays	Model	With Smoked Plexi Door(s)	With Solid Door(s)	With Smoked Plexi Door(s)	With Solid Door(s)		
1 Bay	C5F1	C5K1-MM1-TPD-xx*	C5K1-MM1-TSD-xx*	C5K1-MM1-CPD-xx*	C5K1-MM1-CSD-xx*		
2 Bay	C5F2	C5K2-MM1-TPD-xx*	C5K2-MM1-TSD-xx*	C5K2-MM1-CPD-xx*	C5K2-MM1-CSD-xx*		
3 Bay	C5F3	C5K3-MM1-TPD-xx*	C5K3-MM1-TSD-xx*	C5K3-MM1-CPD-xx*	C5K3-MM1-CSD-xx*		



*Replace 'xx' with DS = Darkstone, GS = Graystone, PS = Pepperstone, SG = Shark Gray, EA = Ebony Ash, WG = Wenge, DC = Dark Cherry, DP = Dark Pecan, AG = Aged Cherry, HM = Honey Maple, LW = Light Walnut, MP = Maple.

Standard Work Surface Finishes

Shark Gray Pepperstone Graystone Darkstone	Wenge Ebony Ash	Dark Pecan	Aged Cherry	Honey Maple	Light Walnut	Maple



Combination of a Steel Rack Frame and Attractive Outer Furniture Panels









built-in quiet cooling



traditional style, shown in dark cherry



Accessories



System Insert C5-SH-SYS



Adjustable Rail Bracket Kit C5-ARB



Custom Cutouts for Tabletop Boxes Please call



Cable Grommet C5-CG



Flip-Up Side Shelf **Contemporary Style** C5-SDSH-Cxx



Flip-Up Side Shelf **Traditional Style** C5-SDSH-Txx



Waste and Recycle Bin Insert C5-WB

Millwork Kit for Customizing C5 Series Credenza Racks

The millwork kit supplies all hardware and specifications to allow customized woodwork to be used with our credenza frame kit.

Each kit includes:

- A USB Flash Drive pre-loaded with shop plans, drawings, & instructions. (Instructions are stored in a universal .pdf format, & drawings are provided as .dxf files.)
- A complete Hardware Kit including:
 - Fasteners for door installations, including hinges (Note: door knobs/pulls are NOT included)
 - Fasteners for attaching the top panel, side panels, and toe kick

Ordering a Millwork Kit

To order a Millwork Kit, simply choose the model below that matches the number of bays in your C5 Series Frame.

Part #	Description	Order with Frame
C5-MK1	C5 millwork kit, 1 bay	C5F1
C5-MK2	C5 millwork kit, 2 bay	C5F2
C5-MK3	C5 millwork kit, 3 bay	C5F3



Using the New C5 Millwork Kit lets a custom millworker provide matching outer surfaces. (Not a standard offering)



USB flash drive

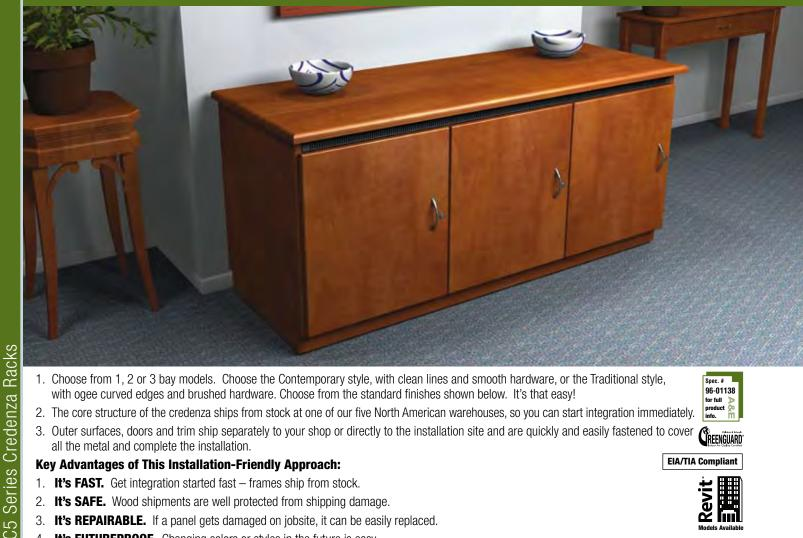
drawings & instructions

hardware kit





C5 Series Credenza Racks Implement a Totally New Approach



1. Choose from 1, 2 or 3 bay models. Choose the Contemporary style, with clean lines and smooth hardware, or the Traditional style, with ogee curved edges and brushed hardware. Choose from the standard finishes shown below. It's that easy!



- 2. The core structure of the credenza ships from stock at one of our five North American warehouses, so you can start integration immediately.
- 3. Outer surfaces, doors and trim ship separately to your shop or directly to the installation site and are quickly and easily fastened to cover all the metal and complete the installation.

GREENGUARD EIA/TIA Compliant

Key Advantages of This Installation-Friendly Approach:

- 1. **It's FAST.** Get integration started fast frames ship from stock.
- 2. **It's SAFE.** Wood shipments are well protected from shipping damage.
- 3. It's REPAIRABLE. If a panel gets damaged on jobsite, it can be easily replaced.
- 4. It's FUTUREPROOF. Changing colors or styles in the future is easy

Revit	
Models	Available

Fra	me**	Finishing Kit, Traditional Style		Finishing Kit,	Contemporary Style
# of Bays	Model	With Smoked Plexi Door(s)	With Solid Door(s)	With Smoked Plexi Door(s)	With Solid Door(s)
1 Bay	C5F1	C5K1-TPD-xx *	C5K1-TSD-xx *	C5K1-CPD-xx *	C5K1-CSD-xx *
2 Bay	C5F2	C5K2-TPD-xx *	C5K2-TSD-xx *	C5K2-CPD-xx *	C5K2-CSD-xx *
3 Bay	C5F3	C5K3-TPD-xx *	C5K3-TSD-xx *	C5K3-CPD-xx *	C5K3-CSD-xx *

Note: A complete system includes the frame & the finishing kit - when ordering a finishing kit the frame must also be ordered. **Frame does not come with finishing kit.

C5 Finishing Kit, with Large Format Monitor Mount (for 32" - 50" monitors)						
Fra	me	Finishing Kit, Traditional Style		Finishing Kit, Contemporary Sty		
# of Bays	Model	With Smoked Plexi Door(s)	With Solid Door(s)	With Smoked Plexi Door(s)	With Solid Door(s)	
1 Bay	C5F1	C5K1-MM1-TPD-xx*	C5K1-MM1-TSD-xx*	C5K1-MM1-CPD-xx*	C5K1-MM1-CSD-xx*	
2 Bay	C5F2	C5K2-MM1-TPD-xx*	C5K2-MM1-TSD-xx*	C5K2-MM1-CPD-xx*	C5K2-MM1-CSD-xx*	
3 Bay	C5F3	C5K3-MM1-TPD-xx*	C5K3-MM1-TSD-xx*	C5K3-MM1-CPD-xx*	C5K3-MM1-CSD-xx*	



*Replace 'xx' with DS = Darkstone, GS = Graystone, PS = Pepperstone, SG = Shark Gray, EA = Ebony Ash, WG = Wenge, DC = Dark Cherry, DP = Dark Pecan, AG = Aged Cherry, HM = Honey Maple, LW = Light Walnut, MP = Maple.

Standard Work Surface Finishes

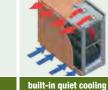
Pepperstone Graystone	Ebony Ash Shark Gray	Wenge	Dark Cherry	Aged Cherry Dark Pecan	Honey Maple	Light Walnut	Maple



Combination of a Steel Rack Frame and Attractive Outer Furniture Panels











Accessories



Millwork Kit for Customizing C5 Series Credenza Racks

The millwork kit supplies all hardware and specifications to allow customized woodwork to be used with our credenza frame kit.

Each kit includes:

- A USB Flash Drive pre-loaded with shop plans, drawings, & instructions. (Instructions are stored in a universal .pdf format, & drawings are provided as .dxf files.)
- A complete Hardware Kit including:
 - Fasteners for door installations, including hinges (Note: door knobs/pulls are NOT included)
 - Fasteners for attaching the top panel, side panels, and toe kick

Ordering a Millwork Kit

To order a Millwork Kit, simply choose the model below that matches the number of bays in your C5 Series Frame.

Part #	Description	Order with Frame
C5-MK1	C5 millwork kit, 1 bay	C5F1
C5-MK2	C5 millwork kit, 2 bay	C5F2
C5-MK3	C5 millwork kit, 3 bay	C5F3



Using the New C5 Millwork Kit lets a custom millworker provide matching outer surfaces. (Not a standard offering)



